ากก็ก่อง

# Reproductive Output of a Minute Crab, *Baruna sinensis* (Decapoda: Brachyura: Ocypodidae: Camptandriinae)

## Pan-Wen Hsueh

Department of Zoology, National Chung Hsing University, 250 Kuo Kuang Rd., Taichung, Taiwan 402, R.O.C. Tel: 886-4-2840319, Fax: 886-4-2851979, E-mail: pwhsueh@dragon.nchu.edu.tw

(Accepted December 20, 1996)

**Pan-Wen Hsueh (1997)** Reproductive output of a minute crab, *Baruna sinensis* (Decapoda: Brachyura: Ocypodidae: Camptandriinae). *Zoological Studies* **36**(2): 111-114. The reproductive output of a minute ocypodid crab, *Baruna sinensis*, was examined. A total of 107 ovigerous females was collected from oyster beds at the Kaomei tidal flat, Taichung, Taiwan, in August and September 1994. Size of carapace width (CW) of ovigerous females ranged from 5 to 9 mm. Fecundity varied for each size class, suggesting a possibility of multiple broods at each size class. Size-fecundity relationship showed a trend of positive allometry but was insignificant in linear regression analysis (*F* test, *p* > 0.05). This result probably reflects an irregularity in reproductive output of the crab.

Key words: Size at maturity, Fecundity, Size-fecundity relationship, Baruna sinensis.

**B**aruna sinensis is a new species recently discribed by Tan and Huang (1995). It is a minute, sluggishly moving, brachyuran crab that is often found in mudflats, crevices of stone walls, or clutches of oyster shells (Tan and Huang 1995, Hsueh pers. observ.). Report indicates that its distribution is limited to Fujian and Taiwan, China (Tan and Huang 1995). However, in addition to its distributional report, there is no information on the biology of this species.

Fecundity is a major parameter for examining the reproductive output of female brachyuran crabs. In many brachyuran reproductive studies, sizedependent reproductive output in female crabs is well acknowledged (Hines 1982 1991, Hartnoll 1985, Shield 1991). The general rule of this sizefecundity relationship is that larger-sized females produce more eggs while smaller-sized females have fewer eggs (Hines 1982 1991, Hartnoll 1985, Shield 1991). However, in field observations, the author has noticed a rather high variation in fecundity of similar-sized ovigerous females of *B. sinensis*. Hartnoll (1985) suggested that reproductive patterns may affect the rate of growth in adult female crabs. This study reports on the fecundity and size at maturity of this minute and poorly known crab. The size-fecundity relationship of ovigerous female crabs is also analyzed.

## MATERIALS AND METHODS

Field sampling of ovigerous female *Baruna* sinensis was conducted in the months of August and September 1994. Ripe females were taken from crevices of oyster clutches on cobble beds at the Kaomei tidal flat, Taichung County, Taiwan (24°39'N, 120°35'E, Fig. 1). All crabs were measured for carapace width (CW), and the egg clutch of each crab was removed and individually counted under a dissecting microscope. Fecundity and body size of crabs were logarithmically transformed for linear regression analysis (Somers 1991).

#### RESULTS

A total of 107 ovigerous female *Baruna sinen*sis was collected from the field in this study. Body sizes of egg-carrying females ranged from 5 to 9

mm CW, with a mean size of 6.5  $\pm$  1.0 mm CW. Among these collected individuals, body sizes of 6 and 7 mm CW comprised the majority (42.2% and 30.4%) of the total collected crabs, followed by crabs sized at 5 (14.2%), 8 (10.8%), and 9 (2.4%) mm CW, respectively. The fecundity of ovigerous females showed a wide range for each body size category (Fig. 2). Ovigerous females sized at 5 mm CW had a fecundity ranging from 38 to 406 eggs with a mean value of 150.3 + 89.8 eggs per brood. Likewise, ovigerous females sized at 6 mm CW had a fecundity ranging from 65 to 556 eggs with a mean value of 244.4 ± 113.9 eggs per brood. Ovigerous females sized both at 7 and 8 mm CW had the largest ranges in fecundity, with 50 to 894 ( $\bar{x}$  = 387.9 ± 186.8) and 80 to 957 ( $\bar{x}$  = 464 ± 235.6) eggs per brood, respectively (Fig. 2). Although the reproductive output showed an increase with larger females, the linearity of log/log fecundity and body size was insignificant (F test, p > 0.05) (Fig. 3).

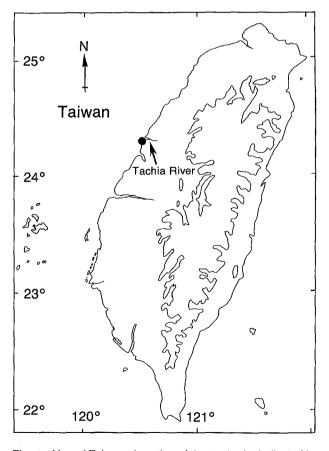


Fig. 1. Map of Taiwan. Location of the study site indicated by enclosed circle.

#### DISCUSSION

Baruna sinensis is a relatively small crab. The sizes of specimens examined by Tan and Huang (1991) were mostly only about 6 mm CW for both males and females. Specimens collected in this study indicate that their body size can reach almost 9 mm CW. However, size distribution of the ovigerous female population at the study site shows that crabs sized 9 mm CW are rather infrequent, and most individuals sized 5 to 8 mm CW, with population median skewed to 6 mm CW. The body size range of ovigerous females

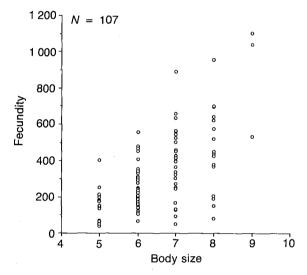


Fig. 2. Fecundity of various sized female Baruna sinensis.

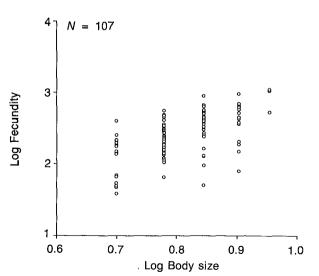


Fig. 3. Log-log relation of fecundity and body size of female *Baruna sinensis*.

in this study suggests that the size at onset of maturity for female crabs is 5 mm CW, and the largest ovigerous females can be as twice large as the smallest ones. This variation in body size of ovigerous females appears to be guite common in brachyuran crabs. Hines (1991) and Shields (1991) both noticed a wide range of size variation present in ovigerous females of 9 species of Cancer (Cancridae). For example, sizes of ovigerous Cancer oregonensis and C. antennarius ranged from 8 to 27 and 65 to 120 mm CW, respectively. Haddon (1993) reported an average size of 84.6 ± 9.65 mm CW for ovigerous females of Ovalipes catharus (Portunidae), but the size range of smaller ovigerous crabs could be as small as 41-60 mm CW. Wenner et al. (1985) suggested that temperature, food quality, and genotypic differences may be responsible for the variation in size at onset of egg production. Alternatively, the variation in size of ovigerous crabs may reflect a determinate growth pattern with multiple post-puberty molts of female B. sinensis. Hartnoll (1985) reported an indefinite post-puberty molting pattern in the brachyuran families Cancridae, Grapsidae, Ocypodidae, and Xanthidae. He suggested that this reproductive pattern may allow egg production initiated at a small size to offset the risk of reproductive failure due to early mortality.

Fecundity for each size class of ovigerous *B.* sinensis also varied, indicating a possibility of multiple broods at each size class. More than 1 batch of eggs laid in each mature instar is well documented from many decapod brachyurans (Pearson 1908, Churchill 1919, Arriloa 1940, Boolootian et al. 1959, Cheung 1969, Hartnoll 1972, Schembri 1982). Boolootian et al. (1959) observed adult *Pugettia producta* (Majidae) becoming ovigerous again in aquaria 2 d after releasing zoeae of the previous batch. Brood sizes among different batches often varied as well.

In decapods, size-dependent reproductive output has been extensively documented (Hines 1982 1991, Hartnoll 1985, Lipcius 1985, MacDiarmid 1989). Larger-sized females often produce more eggs than smaller females. However, an insignificant linearity of log/log fecundity and body size of ovigerous *B. sinensis* in the present study may probably reflect an irregularity in reproductive output of the crab.

Acknowledgements: I would like to thank Dr. Peter K.L. Ng and two anonymous reviewers who greatly improved the quality of this manuscript. Appreciation also goes to Mr. H. Giang and Ms. T.-M. Tseng for assistance in field collection and laboratory work. Logistics were handled by the National Museum of Natural Science and National Chung Hsing University. This study was partially supported by a grant (NSC84-2311-B-178-004) of the National Science Council, Republic of China.

#### REFERENCES

- Arriloa FJ. 1940. A preliminary study of the life history of *Scylla serrata* (Forskal). Philipp. J. Sci. **73:** 437-454.
- Boolootian RA, AC Giese, A Farmanfarmalan, J Tucker. 1959. Reproductive cycles of five west coast crabs. Physiol. Zool. **32:** 213-220.
- Cheung TS. 1969. The environmental and hormonal control of growth and reproduction in the adult female stone crab, *Menippe mercenaria* (Say). Biol. Bull. **136:** 327-346.
- Churchill EP. 1919. Life history of the blue crab. Bull. US Bur. Fish. 36: 95-128.
- Haddon M, RG Wear. 1993. Seasonal incidence of egg-bearing in the New Zealand paddle crab *Ovalipes catharus* (Crustacea: Brachyura), and its production of multiple egg batches. New Zealand J. Mar. Fresh. Res. **27:** 287-293.
- Hartnoll RG. 1972. The biology of the burrowing crab, *Corystes* cassivelaunus. Bijdr. Dierk. **42:** 139-155.
- Hartnoll RG. 1985. Growth, sexual maturity and reproductive output. *In* A Wenner, ed. Factor in adult growth. Crustacean Issues 3. Rotterdam, Netherlands: A.A. Balkema, pp. 101-128.
- Hines AH. 1982. Allometric constraints and variables of reproductive effort in brachyuran crabs. Mar. Biol. 69: 309-320.
- Hines AH. 1991. Fecundity and reproductive output in nine species of *Cancer* crabs (Crustacea, Brachyura, Cancridae). Can. J. Fish. Aquat. Sci. 48: 267-275.
- Lipcius RN. 1985. Size-dependent reproduction and molting in spiny lobsters and other long-lived decapods. *In* A Wenner, ed. Factor in adult growth. Crustacean Issues 3. Rotterdam, Netherlands: A.A. Balkema, pp. 129-148.
- MacDiarmid AB. 1989. Size at onset of maturity and sizedependent reproductive output of female and male spiny lobsters *Jasus edwardsii* (Hutton) (Decapoda: Palinuridae) in northern New Zealand. J. Exp. Mar. Biol. Ecol. **127**: 229-243.
- Pearson J. 1908. *Cancer* (the edible crab). Proc. Trans. Liverpool Biol. Soc. **22:** 291-499.
- Schembri PJ. 1982. The biology of a population of *Ebalia tuberosa* (Crustacea: Decapoda: Leucosiidae) from the Clyde Sea area. J. Mar. Biol. Ass. UK **62**: 101-116.
- Shield JD. 1991. The reproductive ecology and fecundity of *Cancer* crabs. *In* A Wenner, A Kuris, eds. Crustacean egg production. Crustacean Issues 7. Rotterdam, Netherlands: A.A. Balkema, pp. 193-213.
- Somers KM. 1991. Characterizing size-specific fecundity in crustaceans. *In* A Wenner, A Kuris, eds. Crustacean egg production. Crustacean Issues 7. Rotterdam, Netherlands: A.A. Balkema, pp. 357-378.
- Tan CG, JF Huang. 1995. *Baruna sinensis*, a new camptandriine crab from Taiwan (Crustacea: Decapoda: Brachyura: Ocypodidae). Raffles Bull. Zool. **43:** 447-452.
- Wenner AM, HM Page, PR Siegel. 1985. Variation in size at onset of egg production. *In* A Wenner, ed. Factor in adult growth. Crustacean Issues 3. Rotterdam, Netherlands: A.A. Balkema, pp. 149-164.

Zoological Studies 36(2): 111-114 (1997)

# 中華扁背蟹之生殖產量研究

薛攀文1

本研究在探討體型微小之中華扁背蟹 (Baruna sinensis) 之生殖產量。在1994年的八月與九月間,從臺中 縣高美灘地牡蠣床上一共採得107隻的抱卵雌蟹。這些抱卵雌蟹的甲殼寬分別在5-9公釐之間,由上述抱卵雌 蟹最小甲殼寬可推知雌蟹之性成熟體型可小至5公釐。雌蟹單一個體之一次抱卵量在同體型下之變異頗多,這 有可能由於每一體型之性成熟雌蟹,其單一個體可排卵多次所致。在性成熟雌蟹的體型與抱卵量關係上,其抱 卵數似乎隨體型增大而增多,然而在線性分析上卻不顯著 (F test, p>0.05)。這現象可能是反應這種蟹類產卵 量的不規則性。

關鍵詞:性成熟體型,產卵量,體型與產卵量關係,中華扁背蟹。

'國立中興大學動物學系