

Vertical Distribution Patterns of Pelagic Copepods as Viewed from the Predation Pressure Hypothesis

Atsushi Yamaguchi^{1,*}, Tsutomu Ikeda¹, Yuji Watanabe² and Joji Ishizaka³

¹Laboratory of Marine Biodiversity, Graduate School of Fisheries Sciences,

Hokkaido University, 3-1-1 Minatomachi, Hakodate, Hokkaido 041-8611, Japan

²Ocean Environmental Survey Team, Environmental Chemistry Department,

Kansai Environmental Engineering Center Co., 1-3-5 Azuchimachi, Chuo-ku, Osaka 541-0052, Japan

³Graduate School of Marine Science and Engineering, Nagasaki University,

1-14 Bunkyo, Nagasaki 852-8521, Japan

(Accepted March 3, 2004)

Atsushi Yamaguchi, Tsutomu Ikeda, Yuji Watanabe and Joji Ishizaka (2004) Vertical distribution patterns of pelagic copepods as viewed from the predation pressure hypothesis. Zoological Studies 43(2): 475-485. As habitats of pelagic copepods, epipelagic oceanic environments are characterized by greater food availability but higher risks of predation. Both food supply and predation risk rapidly drop with increasing depth. We studied day/night vertical distribution patterns of copepodid stages of 6 epipelagic (Neocalanus cristatus, N. flemingeri, N. plumchrus, Eucalanus bungii, Metridia pacifica, and M. okhotensis), 2 mesopelagic (Gaetanus simplex and Pleuromamma scutullata), and 6 bathypelagic copepods (Gaidius variabilis, Paraeuchaeta elongata, P. birostrata, P. rubra, M. asymmetrica, and M. curticauda) based on zooplankton samples collected from depths of 0~4000 m at stn. Knot (44°N, 155°E) in the western subarctic Pacific. All epipelagic species exhibited ontogenetic vertical migration (OVM) characterized by descent with progression of copepodid stages, although species-specific variations in the degree of its magnitude were seen. One of the 6 epipelagic species (M. pacifica) showed diel vertical migration (DVM) behavior by its ascent to upper layers at night. Mesopelagic species were characterized by a lack of OVM, although their older copepodid stages undertook DVM. Bathypelagic species underwent OVM in a pattern that was the opposite (ascent with progression of development) of that of epipelagic species. No DVM behavior was recognized for bathypelagic species. From the viewpoint of the predation pressure hypothesis, these differential vertical distribution modes of copepods living in dissimilar bathymetric strata can be interpreted as results of life history traits toward reducing predation mortality of early (bathypelagic copepods) or late copepodid stages (epipelagic copepods). The absence of OVM in mesopelagic copepods is a life history trait that falls somewhere between these 2 extremes (the DVM behavior of their late copepodid stages apparently imparts an advantage for better feeding). This explanation appears to be consistent with the observation that the fecundity of these copepods decrease with increasing depth. http://www.sinica.edu.tw/zool/zoolstud/43.2/475.pdf

Key words: Diel vertical migration, Ontogenetic vertical migration, Oceanic, Mesopelagic, Bathypelagic.

Among various animal taxa occurring as metazooplankton in the world's oceans, copepods are the most numerous taxa (55%~95%) in most sea areas (Longhurst 1985). Copepods play integral roles in energy flow and material cycling in the entire water column (Mauchline 1998). In the subarctic Pacific, some large interzonal copepods (e.g., *Neocalanus cristatus*, *N. flemingeri*, *N. plumchrus*, and *Eucalanus bungii*) are known to per-

form seasonal vertical migration (Vinogradov and Arashkevich 1969, Vinogradov 1970). Because of their large biomass (around 80%~90% of the zooplankton, Vinogradov 1970) and trophic importance (prey organisms of salmon and other animals at higher trophic levels, Mackas and Tsuda 1999), available information about the vertical distribution of oceanic copepods in this region is largely limited to those species. Fulton (1973) and

*To whom correspondence and reprint requests should be addressed. Tel: 81-138405543. Fax: 81-138405542. E-mail: a-yama@fish.hokudai.ac.jp

Krause and Lewis (1979) observed ontogenetic vertical migration (OVM) of N. plumchrus and E. bungii, but both studies were of endemic populations in fjords of western Canada. In oceanic regions, Marlowe and Miller (1975) observed diel vertical migration (DVM) of epipelagic copepods at stn. P (50°N, 145°W) in summer, and categorized various migration patterns. In the 1980s, a program of time-series sampling was performed at stn. P. and detailed information about DVM and OVM became available for the first time for Neocalanus spp., E. bungii (Miller et al. 1984, Miller and Clemons 1988), and Metridia pacifica (Batchelder 1985). Recent JGOFS studies have also provided valuable information on the vertical distribution of oceanic copepods in this region (see Goldblatt et al. 1999).

Compared to the eastern subarctic Pacific, few studies on the vertical distribution of oceanic copepods have been made in the western subarctic Pacific until recently. As incidental studies, Hattori (1989) noted the bimodal vertical distribution of metridinid copepods, and Tsuda and Sugisaki (1994) estimated feeding pressure of copepod assemblages in summer. In 1996~1997, a time-series zooplankton sampling program (down to \leq 2000 m) was carried out at "site H" (encompassing 41°30' to 42°30'N latitude and 145°00' to 146°00'E longitude) in the Oyashio region, and information about DVM and OVM of N. cristatus, N. flemingeri and N. plumchrus has been rapidly accumulating (Kobari and Ikeda 1999 2001a b).

Those previous studies in the eastern and western subarctic Pacific were largely on epipelagic copepods, and little attention has been paid to meso-, bathy-, or abyssopelagic copepods. Notable exceptions include Vinogradov (1970) who described vertical changes in zooplankton biomass, separating them by taxa and feeding habits (filter feeders, predators, and euryphages), and Markhaseva and Razzhivin (1992) who described the vertical partitioning of aetideid copepods in the Kurile-Kamchatka Trench. Recently, detailed data on vertical distribution, population structure, and life cycles of mesopelagic copepods (Pleuromamma scutullata, Heterorhabdus tanneri, Gaidius variabilis, Paraeuchaeta elongata, P. birostrata, and P. rubra) have been reported (Yamaguchi and Ikeda 2000a b 2001). Nevertheless, there are still many gaps in our knowledge of bathy- and abyssopelagic copepods in the subarctic Pacific.

As a possible major mechanism for maintenance of the vertical structure of copepod communities, biological interactions rather than physical gradients have been considered important (McGowan and Walker 1979). In fact, DVM of epipelagic species has been interpreted as a behavioral response for escaping visual predators (Gliwicz 1986, Bollens and Frost 1989). Predator avoidance is also considered to be a major mechanism of why copepods enter into diapause at depth (Richter 1995, Kaatvedt 1996, Dale et al. 1999). Compared with epipelagic copepods, studies on OVM of deep-sea copepods have been very scarce (Morioka 1975, Weikert and Koppelmann 1993, Richter 1994, Falkenhaug et al. 1997). However, it is interesting to note that OVM patterns of deep-sea copepods are all characterized by developmental ascent, an opposite pattern (developmental descent) of epipelagic copepods (see Falkenhaug et al. 1997).

In the present study, we observed day and night vertical distribution patterns of 14 copepods of 7 genera down to 4000 m in depth at stn. Knot (44°N, 155°E; at around 5340 m in depth) in the western subarctic Pacific. We analyzed the same samples we previously used to evaluate the feeding impact of the copepod community on carbon flux, where we showed that an average of 32% of the particulate carbon flux is consumed by copepods in the 0~4000 m water column (Yamaguchi et al. 2002). In the present study, each copepodid stage was identified and enumerated whenever possible to analyze species-specific DVM and OVM patterns of each copepod. The DVM and OVM patterns were elucidated in accordance with the bathymetric distribution of each copepod to test the predation pressure hypothesis.

MATERIALS AND METHODS

Field sampling and enumeration

As part of the research program "WEST-COSMIC" ("Western Pacific Environment Assessment Study on CO_2 Ocean Sequestration for Mitigation of Climate Change", see Ishizaka 1999), a set of day and night deep samplings was made at stn. Knot (44°N, 155°E; with a depth of around 5340 m) located in the western subarctic Pacific during 19~21 Aug. 1998 (Fig. 1). Zooplankton were collected from discrete depth intervals using closing-NORPAC nets (with a mesh size of 90 µm and a mouth opening of 0.16 m², see Motoda 1957) from 0~100 and 100~200 m, and using VMPS (Vertical Multiple Plankton

Sampler, with a mesh size of 90 µm and a mouth opening of 1.0 m², Tsurumi Seiki, Kanagawa, Japan; Terazaki and Tomatsu 1997) from 200~500, 500~1000, 1000~1500, 1500~2000, 2000~3000, and 3000~4000 m (Table 1). A flow meter (Rigosha, Saitama, Japan) was mounted in the mouth of the net to register the volume of water passing through the net. Daytime samplings were made during 10:59~14:25 (local time) and night samplings during 00:19~03:55. Zooplankton samples were split on board, and 1/2 aliquots were immediately preserved with 5% borax-buffered formalin-seawater, and the other 1/2 aliquots were filtered through 50-µm-mesh netting and stored at -80°C for later determination of total zooplankton biomass and chemical composition.

Vertical profiles of water temperature and salinity were determined using a CTD system (Seabird SBE-9, Washington, USA). Dissolved oxygen was measured using the Winkler titration method on water samples from 12-L Niskin bottles (General Oceanics, Miami, USA) rosette-mounted onto the CTD system.

At the land-based laboratory, copepods in the zooplankton samples were identified and counted under a dissecting microscope. The copepodid stages of most of the copepod species studied in the present investigation have not been described. Therefore, we created a brief identification key for each congener species. For *Neocalanus* copepods, their prosome lengths (PLs) at given cope-

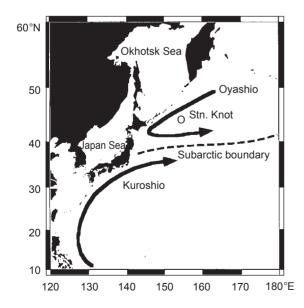


Fig. 1. Location of stn. Knot (44 $^{\circ}$ N, 155 $^{\circ}$ E) in the western subarctic Pacific Ocean. The water current system and approximate position of the subarctic boundary are shown.

podid (C) stages were found to be bimodal. We assigned the large form (mean PL ± 1 SD all in mm: 0.90 ± 0.05 for C1, 1.71 ± 0.07 for C2, 2.79 ± 0.18 for C3, 4.45 ± 0.15 for C4, and 7.81 ± 0.44 for C5) to be N. cristatus and the small form (0.78 \pm 0.02 for C1, 1.21 ± 0.04 for C2, 1.85 ± 0.04 for C3, 2.53 ± 0.07 for C4, and 3.86 ± 0.11 for C5) to be N. plumchrus. While N. flemingeri is reported to be distinguishable from *N. plumchrus* from C2 onward (Kobari and Ikeda 2001a), we did not attempt to separate these 2 species. This was largely because N. plumchrus is known to be dominant in the present study site during Aug. (Kobari and Ikeda 2001b). Therefore, C1~C4 N. plumchrus of this study may have included some C1~C4 N. flemingeri. After C5, we identified N. flemingeri (small maxilla) from *N. plumchrus* (large maxilla) based on the proportion of the maxilla to the prosome (see Miller 1988). Based on the degree of lipid deposition, C5 N. cristatus and N. plumchrus were classified into 3 stages: 1, no lipid; 2, some lipids; and 3, nearly full of lipids. Adult females of N. cristatus and N. flemingeri were classified into 3 and 4 maturing stages, respectively, depending on the developmental condition of the ovaries (Kobari and Ikeda 1999 2001a).

For aetideid copepods, *Gaetanus simplex* and *Gaidius variabilis* could be identified from the C1 stage. The length of the frontal dorsal spine of *Gae. simplex* is longer than that of *Gai. variabilis*

Table 1.Plankton sampling data at stn. KNOT inthe western subarctic Pacific.VMPS: VerticalMultiple Plankton Sampler, C-NORPAC: closingNORPAC net

Date	Local time	Type of net	Depth strata (m)	Water volume filtered (m ³)
19 Aug. 1998	10:59-11:27	VMPS	3000-4000	950
(Day)	11:27-11:56	VMPS	2000-3000	950
	11:56-12:10	VMPS	1500-2000	475
	12:10-12:24	VMPS	1000-1500	476
	12:24-12:38	VMPS	500-1000	474
	12:38-12:46	VMPS	200-500	285
	14:10-14:17	C-NORPAC	100-200	45
	14:22-14:25	C-NORPAC	0-100	46
21 Aug. 1998	0:19-0:52	VMPS	3000-4000	951
(Night)	0:52-1:25	VMPS	2000-3000	951
	1:25-1:41	VMPS	1500-2000	475
	1:41-1:57	VMPS	1000-1500	476
	1:57-2:14	VMPS	500-1000	474
	2:14-2:24	VMPS	200-500	285
	3:41-3:48	C-NORPAC	100-200	44
	3:52-3:55	C-NORPAC	0-100	45

(with a frontal spine length/PL of ≥ 0.10 for the former and ≤ 0.07 for the latter). C1 of both species lacks the frontal spine, but they differ in body width (0.24 ± 0.01 mm for *Gae. simplex* and 0.30 ± 0.01 mm for *Gai. variabilis*). *Paraeuchaeta* species are also distinguishable by body width (Yamaguchi and Ikeda 2001).

Five metridinid copepods (Metridia pacifica, M. okhotensis, M. asymmetrica, M. curticauda, and Pleuromamma scutullata) are dominant in the study region. Epi- and mesopelagic species (M. pacifica and M. okhotensis) are characterized by dissimilar body sizes (with a total length in adult females of 2.6~3.1 and 4.5 mm, respectively; see Brodsky 1967), and the features are persistent down to C1. The mesopelagic Ple. scutullata has large outer denticles in the proximal part of the antennules from C2. The body size of C1 of Ple. scutullata is somewhere between those of M. pacifica and M. okhotensis. There is limited information about the bathy- and abyssopelagic M. asymmetrica and M. curticauda, but these 2 species can be identified as a large form (mean PL ± 1 SD all in mm: 0.75 ± 0.03 for C1, 0.93 ± 0.05 for C2, 1.31 ± 0.05 for C3, 1.73 ± 0.03 for C4F/M, and 2.38 ± 0.08 for C5F/M) for M. asymmetrica (adult female: 2.62 ± 0.07 mm) and a small form (0.55 ± 0.03 for C1, 0.78 ± 0.03 for C2, 1.09 ± 0.05 for C3, 1.39 ± 0.05 for C4, and 1.69 ± 0.10 for C5) for M. curticauda (adult female: 1.81 ± 0.08 mm). More details of the identification keys used for the copepodids of individual copepod species will be published elsewhere.

Depth where populations resided

To make quantitative comparisons possible, the depth above and below that at which 50% of the population resided (D_{50%}) was calculated for each copepod species (see Pennak 1943). Additional calculations were made of depths above which 10% (D_{10%}), 25% (D_{25%}), 75% (D_{75%}), and 90% (D_{90%}) of the population occurred. Because of the large intervals between sampled strata in the present study (minimum of 100 m), the absence/presence of DVM was tested by overlapping/non-overlapping depth ranges of D_{25%} and D_{75%} for daytime and nighttime, respectively. DVM was tested with day-night comparisons using the Wilcoxon test, and OVM was tested using the D_{50%} value by one-way ANOVA. To avoid errors due to the small sample size in the DVM analysis, comparisons were made only for stages at which the abundance was > 20 individuals/m².

RESULTS

Hydrography

At stn. Knot, the surface temperature $(13.5 \,^{\circ}\text{C})$ decreased with increasing depth, showing a subminimum of $1.9 \,^{\circ}\text{C}$ at 150 m and a sub-maximum of $3.3 \,^{\circ}\text{C}$ at 500 m (Fig. 2). The decrease in temperature with depth lessened below 500 m and reached $1.5 \,^{\circ}\text{C}$ at a depth of 4000 m. Integrated mean temperatures for each zooplankton sampling layer were $5.1 \,^{\circ}\text{C}$ for $200 \,^{\sim}100$ m, $2.3 \,^{\circ}\text{C}$ for $100 \,^{\sim}200$ m, $3.2 \,^{\circ}\text{C}$ for $200 \,^{\sim}500$ m, $2.9 \,^{\circ}\text{C}$ for $500 \,^{\sim}1000$ m, $2.3 \,^{\circ}\text{C}$ for $1000 \,^{\sim}1500$ m, $2.0 \,^{\circ}\text{C}$ for $3000 \,^{\sim}4000$ m.

Salinities ranged from 32.7 to 34.7 psu and increased with depth, which is a common feature throughout the subarctic Pacific (Dodimead et al. 1963). General hydrographical features seen at stn. Knot of this study were similar to those of the Oyashio region during the same season (Kono

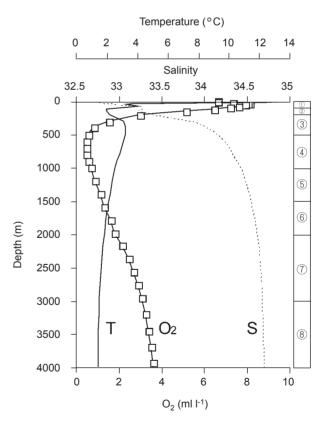


Fig. 2. Vertical profiles of temperature (°C), salinity psu, and dissolved oxygen (ml/l) at stn. Knot in the western subarctic Pacific Ocean, 19~21 August 1998. Circled numbers in the right column indicate the depth strata of the zooplankton sampling.

1997), i.e., the presence of a subsurface minimum temperature at 100 m, a maximum temperature at 300 m, and the halocline at 200~300 m.

Dissolved oxygen content was highest in the subsurface layer (with a maximum of 8.2 ml/l at 30 m), decreasing rapidly with increasing depth and reaching a minimum (0.46 ml/l) at 600~800 m. Dissolved oxygen lower than 2 ml/l extended to 300~2000 m depth. The integrated mean dissolved oxygen concentrations for each zooplankton sampling layer were 7.47 (0~100 m), 5.22 (100~200 m), 1.36 (200~500 m), 0.51 (500~1000 m), 1.18 (1000~1500 m), 1.25 (1500~2000 m), 2.47 (2000~3000 m), and 3.29 ml/l (3000~4000 m).

VERTICAL DISTRIBUTION OF COPEPODS

Epipelagic copepods

C5 or adult females of large grazing copepods (Neocalanus cristatus, N. flemingeri, N. plumchrus, and Eucalanus bungii) were found in the mesopelagic layer (Fig. 3). On the other hand, their early copepodid stages (C1~C4 of N. cristatus, C1~C4 and C5 (1) of N. plumchrus, and C1 and C2 of E. bungii) were distributed near the surface layer both day and night. Thus, OVM behavior was evident for these 4 species (p < 0.01, oneway ANOVA). Across all copepodid stages, diel changes in D_{50%} were observed to a small extent, and their vertical distribution ranges significantly overlapped between day and night. As one exception, adult female (stage 3) N. cristatus occurred from a wide depth stratum in low numbers (< 20 individuals/m² throughout the water column). Within the same copepodid stage, vertical distribution patterns varied with gonad developmental condition (Fig. 3). C5 and adult female N. cristatus and C5 N. plumchrus showed developmental descent. Adult female specimens in diapause (adult female stage 1) of N. flemingeri occurred from deeper layers than those of reproducing adult female stage 2~4 specimens. The depths at where they were in diapause and reproducing varied with species: those of C5 stage 3 N. cristatus occurred at 500~1500 m, of adult female stage 1 N. flemingeri occurred at 500~1000 m, of C5 stage 2 or 3 N. plumchrus occurred at 200~800 m, and of C5F/M E. bungii occurred at 300~800 m.

Meso- and bathypelagic copepods

Two mesopelagic copepods (*Gae. simplex* and *Ple. scutullata*) showed similar vertical distribution patterns: early copepodid stages (C1~C3 for *Gae. simplex* and C1~C5 for *Ple. scutullata*) were found at 300~400 m both day and night, while late copepodid stages (C5M and adult female *Gae. simplex*, and adult female *Ple. scutullata*) migrated upwards at night (p < 0.05, Wilcoxon test, Fig. 4). Adult female *Ple. scutullata* underwent a nocturnal ascent, but this was not the case for adult males of this species.

In the lower mesopelagic or upper bathypelagic realm, *Gai. variabilis* showed an ontogenetic migration toward shallower layers with progression of development; the deepest (800~1200 m) stage was C1, and the shallowest stage (300~500 m) was adult females/males (Fig. 4). Thus, the OVM pattern was confirmed for *Gai*.

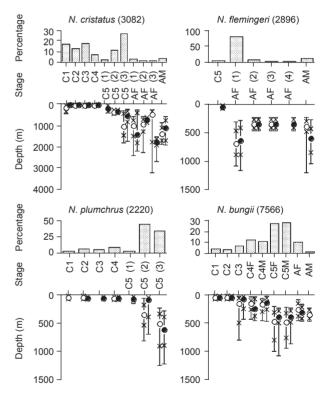


Fig. 3. Epipelagic copepods (*Neocalanus cristatus*, *N. flemingeri*, *N. plumchrus*, and *Eucalanus bungii*). Copepodid stage 5 and adult females of *Neocalanus* sp. were distinguished by lipid storage and gonad developmental stages (shown in parentheses). The total abundance (individuals/m²: 0~4000 m) of all copepodids of each species is shown in parentheses, while the percentage composition of each copepodid stage to the total is presented in the histogram. Open and solid symbols indicate depths of the 50% population distribution (D_{50%}) for day and night samples, respectively. Crosses indicate the depths of D_{25%} and D_{75%}, and bars indicate the depth ranges of D_{10%} and D_{90%}. AF, adult female; AM, adult male.

variabilis (p < 0.01, one-way ANOVA), although the species did not show a DVM pattern.

Paraeuchaeta species

Among 3 Paraeuchaeta species (P. elongata, P. birostrata, and P. rubra) which are dominant in this region, vertical partitioning of each species was evident (Fig. 5). Paraeuchaeta elongata is largely distributed in the shallowest layer (< 500 m for adult females) and *P. rubra* in the deepest layer (1000~2000 m), with P. birostrata found at an intermediate layer (500~1000 m). All these Paraeuchaeta species exhibited OVMs characterized by developmental ascent; C1 occurred from the deepest layer, while the rest of the stages (C2) to adult for *P. elongata* and *P. birostrata*, and C4 to adult for P. rubra) were distributed in shallower layers than the C1s (p < 0.05, one-way ANOVA). C5M and adult female P. elongata exhibited shallower distributions at night (p < 0.05, Wilcoxon test). It was noted that C1 and C5F of P. birostrata, and C1, C2, and C5M of P. rubra showed day-night vertical distributions which did not overlap, but these may have been in error due to the small sample size.

Metridia species

Four Metridia species (M. pacifica, M. okhotensis, M. asymmetrica, and M. curticauda) are dominant in this region. As observed for the Paraeuchaeta species above, vertical habitat partitioning was also seen in Metridia species: from shallow to deep, M. pacifica (0~300 m for adult females), M. okhotensis (400~800 m), M. asymmetrica (1500~2500 m), and M. curticauda (2500~3500 m) (Fig. 6). Abundance of each species decreased with increasing depth. Metrida pacifica was distributed more deeply with progression of its development, and adult females showed a clear nocturnal DVM (p < 0.05, Wilcoxon test). C1~C4 of *M. okhotensis* were very scarce, and its C5 and adults were distributed to the mesopelagic zone (300~600 m for C5F/M and 400~800 m for adult females) throughout both day and night. Metrida asymmetrica underwent OVM which was characterized by developmental ascent (p < 0.05, one-way ANOVA), but no DVM was detected. The deepest occurring M. curticauda also underwent OVM which was characterized by developmental ascent (p < 0.05, one-way ANOVA), but no DVM.

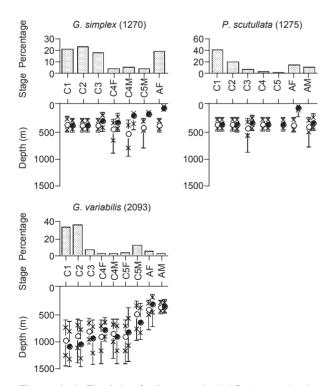


Fig. 4. As in Fig. 3, but for 2 mesopelagic (*Gaetanus simplex* and *Pleuromamma scutullata*) and 1 bathypelagic (*Gaidius variabilis*) copepods.

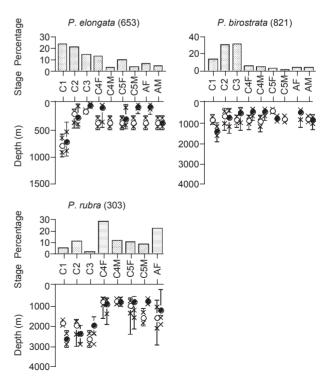


Fig. 5. As in Fig. 3, but for 3 Euchaetid copepods (*Paraeuchaeta elongata*, *P. birostrata*, and *P. rubra*).

DISCUSSION

Vertical habitat partitioning

In oceanic habitats, congeners usually have similar food habits and migratory behaviors, thereby competition may be a major mechanism separating their vertical distributions. In fact, "sibling copepod species" have been known to exhibit their maximum abundances at different depths during day through night (Ambler and Miller 1987). The strongest gradients in all biotic and abiotic factors parallel the depth gradient, suggesting that vertical partitioning of habitats among species is a main mechanism creating niche separation. McGowan and Walker (1979) examined the depth dimension of niche diversification for adult copepods in the central gyre of the North Pacific Ocean. They concluded that the vertical dispersion of these copepods provides a major contribution to niche diversification.

The vertical partitionings of 5 meso- and bathypelagic aetideid copepods were reported from the Greenland Sea Gyre (Richter 1995). Several other studies have indicated that vertical partitioning among deep-sea copepods is a com-

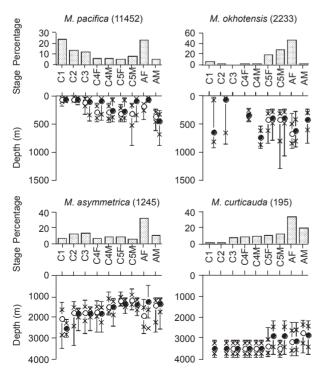


Fig. 6. As in Fig. 3, but for 4 Metridinid copepods (*Metridia* pacifica, *M. okhotensis*, *M. asymmetrica*, and *M. curticauda*).

mon feature in oceanic regions (Richter 1994 1995, Auel 1999). Fourteen Euchaeta copepods inhabiting the Rockall Trough were partitioned vertically in the 2500 m water column (Mauchline 1992 1994 1995). Spatial separation of copepods in the water column appears to be a widespread strategy for minimizing competition among congeneric species. Further, Mackas et al. (1993) observed small-scale vertical partitioning among epipelagic copepods during their annual growing season in the surface layer, i.e. *Neocalanus cristatus* resides below *N. flemingeri* and *N. plumchrus*. The results of the present study are consistent with those previous findings.

The OVM pattern was similar within *Neocalanus* (developmental descent) and *Paraeuchaeta* species (C1 distributed in the deepest layer), while it varied within *Metridia* species: epipelagic species (*M. pacifica* and *M. okhotensis*) showed developmental descent, while bathypelagic species (*M. asymmetrica* and *M. curticauda*) showed an opposite OVM pattern (developmental ascent) (Fig. 6). As discussed below, OVM characterized by developmental ascent seems to be a common phenomenon for bathypelagic copepods.

Diel/ontogenetic vertical migration

Table 2 summarizes the DVM and OVM patterns of 13 copepod species (7 genera) examined in the present study. DVM was observed for late copepodid stages of 4 species of which adult females were distributed above 360 m. Dormant Eucalanus bungii (see Miller et al. 1984) was an exception to this. These results indicate that the role of copepod DVM as a "biological pump" (see Dam et al. 1995, Morales 1999) is limited to < 500 m depth in this region. Adopting the "ladder of migration" hypothesis (Vinogradov 1962), active agents which transport materials below 500 m depth, are not copepods, but other macrozooplankton taxa (such as euphausiids or mysids) or micronektonic fish or shrimp in this region. Moku et al. (2000) discussed some quantitative aspects of the role of DVM of mesopelagic fishes in the vertical transport of materials in this region.

The seasonal OVM behavior has been well documented for large grazing copepods in high-latitude seas (see Miller et al. 1984, Atkinson and Sinclair 2000). In the western subarctic Pacific, seasonal OVM has been reported for *N. cristatus*, *N. flemingeri*, *N. plumchrus*, and *Eucalanus bungii* (Miller et al. 1984, Kobari and Ikeda 1999 2001a b). It was noted that *M. okhotensis* populations were dominated by C5M and adult females in our samples (Fig. 6). These stages occurred from the mesopelagic layer (300~800 m) without DVM behavior. The population structure and vertical distribution of *M. okhotensis* may be indicative of a dormant state in the present study season (August). Metrida okhotensis is the subarctic Pacific counterpart of the North Atlantic M. longa or the Southern Ocean M. gerlachei. However, ecological information about M. okhotensis was long limited until the study of Padmavati et al. (2004) and Ikeda (pers. comm.). According to Padmavati et al. (2004) and Ikeda (pers. comm.), M. okhotensis in the western subarctic Pacific has a life cycle characterized by overwintering at C1 and adult females, but since these overwintering stages continue feeding, they are not dormant.

The dormant stages of large grazing copepods (C5 of *E. bungii*, *N. plumchrus*, and *N. cristatus*, and adult females of *N. flemingeri*) and their resident depths (300~800 m for *E. bungii* and *N. plumchrus*, 500~1000 m for *N. flemingeri*, and

Table 2. Summary of vertical distribution pattern of calanoid copepods at stn. Knot in the western subarctic Pacific during 19-21 Aug. 1998. DVM was detected by Wilcoxon test and defined its magnitudes by the distances from (day $D_{50\%}$ -night $D_{50\%}$). Note that DVM for copepodid stages which occurred a few number (<20 individuals m⁻²) was not analyzed. Magnitude of OVM was calculated from the difference in depth distribution of day $D_{50\%}$ value of C1 and adult female ($D_{50\%}$ [adult female]-D [C1]). • : dormant copepods

Species	Day D _{50%} of adult female(m	DVM) (magnitude: m)	Magnitude of OVM(m)
Metridia pacifica	179	adult female (125)) 111
Eucalanus bungii 🛛 🌒	266	no	239
Gaetanus simplex	350	C5M (238), adult	10
		female (300)	
Paraeuchaeta elongata	a 350	C5M (275), adult	-400
		female (271)	
Pleuromamma scutulla	ata 361	adult female (297)) 11
Gaidius variabilis	388	no	-543
Neocalanus flemingeri	• 669	no	300
Metridia okhotensis	680	no	-26
Paraeuchaeta birostrat	ta 750	no	-585
Neocalanus cristatus	• 939	no	779
Paraeuchaeta rubra	1500	no	-536
Metridia asymmetrica	1939	no	-306
Metridia curticauda	3167	no	-348

500~1500 m for N. cristatus) obtained in this study are in good agreement with previous findings (Sekiguchi 1975, Tsuda et al. 1999, Kobari and Ikeda 1999). As possible parameters which decide the depth at where copepods enter dormancy, the oxygen minimum layer (Weikert 1980), presence of predators (Richter 1995, Kaartvedt 1996, Dale et al. 1999), and water masses (Weikert et al. 2001) have been considered. In the present study, the oxygen minimum layer (< 2 ml/l: 300~2000 m, Fig. 2) was found to be within the range of the depth distribution of these copepods. It is interesting to note that the depths (> 300 m) where dormant specimens occurred corresponded to the depth beyond which no DVM behavior was observed (see above). Considering their large body size, vivid coloration, and oil droplets in the prosome, the dormant copepods are thought to be under high risk of predation by epipelagic (Taka et al. 1982) and mesopelagic fishes (Beamish et al. 1999, Moku et al. 2000). From this view, twilight depths at which the dormant copepods occur are advantageous for reducing predation mortality caused by visual predators (fishes).

Predation pressure hypothesis

In contrast to the fact that the OVM pattern of all epipelagic copepods (including interzonal species) is characterized by developmental descent, those residing at lower mesopelagic zones (*Gai. variabilis, P. elongata,* and *P. birostrata*) and in bathypelagic zones (*P. rubra, M. asymmetrica,* and *M. curticauda*) are characterized by developmental ascent. This shift of OVM patterns of copepods occurs at around 360 m (see Table 2). Interestingly, this depth corresponds to the bound-

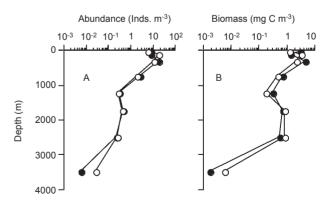


Fig. 7. Vertical distribution of abundance (A) and biomass (B) of chaetognaths at stn. Knot in the western subarctic Pacific Ocean, 19~21 Aug. 1998. Note that the abundance and biomass scales are log-scales.

ary between the presence (copepods living above the depth) and absence (those living below the depth) of DVM behavior as mentioned above.

As an OVM pattern, developmental ascent behavior has been reported for some meso- and bathypelagic zooplankton: P. elongata in the Japan Sea (Morioka 1975), Lucicutia longicauda in the Red Sea (Weikert and Koppelmann 1993), Chiridius obtusifrons in the Greenland Sea (Richter 1994), and Chiridius armatus in a Nordic fjord (Falkenhaug et al. 1997). In the present study region, copepods including Gai. variabilis, P. elongata, and P. birostrata (Yamaguchi and Ikeda 2000b 2002a), and ostracods including Discoconchoecia pseudodiscophora, Orthoconchoecia haddoni, and Metaconchoecia skogsbergi (Kaeriyama and Ikeda 2002) are reported to exhibit this OVM pattern. The OVM pattern of developmental ascent of ostracods has also been reported in the Greenland Sea (Richter 1994).

In an attempt to postulate a decrease in predation pressures on copepods with increasing depth at stn. Knot, the number and biomass of typical predatory zooplankters, i.e., chaetognaths, were enumerated or estimated for the present samples. Biomass was calculated based on biovolume data by multiplying by 0.06 pg C/µm³ (Parsons et al. 1984). As a result, it was shown that the abundance and biomass of chaetognaths decreased rapidly with increasing depth (Fig. 7). The presence of abundant predators is known to induce DVM behavior in epipelagic copepods (Ohman et al. 1983, Bollens and Frost 1989), which was also postulated in the present results (Table 2). The lack of DVM in meso- and bathypelagic copepods in the present results is indicative of their relaxation from predation pressure. A pattern of progressive decrease in predation toward greater depths is consistent with an observation of a gradual reduction in lifetime fecundities

Table 3. Day D_{50%} and lifetime fecundity of *Paraeuchaeta* spp. (Yamaguchi and Ikeda 2002b). Note that fecundity of *Paraeuchaeta* spp. were estimated assuming the number of broods as three for this genus (Ozaki 1998)

Species	Day D _{50%} of adult female (m)	Lifetime fecundity (eggs female)
P. elongata	350	79
P. birostrata	750	26
P. rubra	1500	22

in deeper-living species including *Euchaeta* copepods in the North Atlantic (Auel 1999), *Paraeuchaeta* copepods in this study (Table 3), and pelagic animals in general (Mauchline 1991). In other words, deeper-living species can maintain their population by releasing fewer eggs.

From the viewpoint of a pronounced vertical gradient in predation pressure in the ocean, a developmental descending pattern of OVM seen in epipelagic species in this study implies that they are spending their juvenile lives in shallow layers which are characterized by rich food/high predation risks, then shifting to deep layers characterized by a reduced food supply/lower predation. Recently, De Robertis (2002) proposed that planktonic animals select their habitats to minimize the ratio of mortality risk/energy gain incorporating light- and size-dependent vulnerability to visual predators. Dale et al. (1999) considered that the OVM of Calanus spp. is a result of predator avoidance. On the other hand, a developmental ascending pattern of OVM observed in bathypelagic species suggests that they spend juvenile stages in lower-predation environments (deep layer) and ascend to higher-food environments with development, thereby running increased risks of predation by other animals. Since their lifetime fecundity is low, reducing predation mortality at the juvenile stage is the prime importance of the OVM strategy for bathypelagic species. In addition to these 2 extreme life history traits shown by epipelagic and bathypelagic species, the absence of an OVM in mesopelagic species (Table 2) is the 3rd life history trait. DVM behavior of late copepodid stages of mesopelagic species may be interpreted as being advantageous to secure nutrition for their reproduction.

Acknowledgments: WEST-COSMIC (Western Pacific Environment Assessment Study on CO₂ Ocean Sequestration for Mitigation of Climate Change) was supported by the New Energy Industry Development Organization (NEDO), Kawasaki, Japan. We gratefully acknowledge the officers and crews of the *R.V. Hakurei-Maru No. 2* and colleagues of Kansai Environmental Engineering Center, Osaka, Japan for their kind help with field sampling.

REFERENCES

Ambler JW, CB Miller. 1987. Vertical habitat-partitioning by copepodites and adults of subtropical oceanic copepods.

Mar. Biol. 94: 561-577.

- Atkinson A, JD Sinclair. 2000. Zonal distribution and seasonal vertical migration of copepod assemblages in the Scotia Sea. Polar. Biol. 23: 46-58.
- Auel H. 1999. The ecology of arctic deep-sea copepods (Euchaetidae and Aetideidae). Aspects of their distribution, trophodynamics and effect on the carbon flux. Ber. Polarforsch. **319:** 1-97.
- Batchelder HP. 1985. Seasonal abundance, vertical distribution, and life history of *Metridia pacifica* (Copepoda: Calanoida) in the oceanic subarctic Pacific. Deep-Sea Res. A **32**: 949-964.
- Beamish RJ, KD Leask, OA Ivanov, AA Balanov, AM Orlov, B Sinclair. 1999. The ecology, distribution, and abundance of midwater fishes of the subarctic Pacific gyres. Prog. Oceanogr. 43: 399-442.
- Bollens SM, BW Frost. 1989. Zooplanktivorous fish and variable diel vertical migration in the marine planktonic copepod *Calanus pacificus*. Limnol. Oceanogr. **34**: 1072-1083.
- Brodsky KA. 1967. Calanoida of the far-eastern seas and polar basin of the USSR. Jerusalem: Israel Program for Scientific Translations.
- Dale T, E Bagoien, W Melle, S Kaartvedt. 1999. Can predator avoidance explain varying overwintering depth of *Calanus* in different oceanic water masses? Mar. Ecol.-Prog. Ser. **179:** 113-121.
- Dam HG, MR Roman, MJ Youngbluth. 1995. Downward export of respiratory carbon and dissolved inorganic nitrogen by diel-migrant mesozooplankton at the JGOFS Bermuda time-series station. Deep-Sea Res. PT. I 42: 1187-1197.
- De Robertis A. 2002. Size-dependent visual predation risk and the timing of vertical migration: an optimization model. Limnol. Oceanogr. **47:** 925-933.
- Dodimead AJ, F Favorite, T Hirano. 1963. Review of oceanography of the subarctic Pacific region. Bull. Int. N. Pac. Fish. Comm. **13:** 1-195.
- Falkenhaug T, KS Tande, T Semenova. 1997. Diel, seasonal and ontogenetic variations in the vertical distributions of four marine copepods. Mar. Ecol.-Prog. Ser. 149: 105-119.
- Fulton J. 1973. Some aspects of the life history of *Calanus plumchrus* in the Strait of Georgia. J. Fish. Res. Bd. Can. **30**: 811-815.
- Gliwicz MZ. 1986. Predation and the evolution of vertical migration in zooplankton. Nature **320**: 746-748.
- Goldblatt RH, DL Mackas, AG Lewis. 1999. Mesozooplankton community characteristics in the NE subarctic Pacific. Deep-Sea Res. PT. II **46:** 2619-2644.
- Hattori H. 1989. Bimodal vertical distribution and diel migration of the copepods *Metridia pacifica*, *M. okhotensis* and *Pleuromamma scutullata* in the western North Pacific Ocean. Mar. Biol. **103:** 39-50.
- Ishizaka J. 1999. Biological impacts: structure of marine ecosystem and impact assessment. In H Mitsukawa, ed. Proceedings of the 2nd International Symposium on Ocean Sequestration of Carbon Dioxide. Tokyo: New Energy and Industrial Technology Development Organization, pp. 8-14.
- Kaartvedt S. 1996. Habitat preference during overwintering and timing of seasonal vertical migrations of *Calanus finmarchicus*. Ophelia **44**: 145-156.
- Kaeriyama H, T Ikeda. 2002. Vertical distribution and population structure of the three dominant planktonic ostracods (Discoconchoecia pseudodiscophora, Orthoconchoecia)

haddoni and Metaconchoecia skogsbergi) in the Oyashio region, western North Pacific. Plankton Biol. Ecol. **49:** 66-74.

- Kobari T, T Ikeda. 1999. Vertical distribution, population structure and life cycle of *Neocalanus cristatus* (Crustacea: Copepoda) in the Oyashio region, with notes on its regional variations. Mar. Biol. **134:** 683-696.
- Kobari T, T Ikeda. 2001a. Life cycle of *Neocalanus flemingeri* (Crustacea: Copepoda) in the Oyashio region, western subarctic Pacific, with notes on its regional variations. Mar. Ecol.-Prog. Ser. **209:** 243-255.
- Kobari T, T Ikeda. 2001b. Ontogenetic vertical migration and life cycle of *Neocalanus plumchrus* (Crustacea: Copepoda) in the Oyashio region, with notes on regional variations in body sizes. J. Plankton Res. **23:** 287-302.
- Kono T. 1997. Modification of the Oyashio Water in the Hokkaido and Tohoku areas. Deep-Sea Res. PT. I **44:** 669-688.
- Krause EP, AG Lewis. 1979. Ontogenetic migration and distribution of *Eucalanus bungii* (Copepoda; Calanoida) in British Columbia inlets. Can. J. Zool. **57**: 2211-2222.
- Longhurst AR. 1985. The structure and evolution of plankton communities. Prog. Oceanogr. **15:** 1-35.
- Mackas DL, H Sefton, CB Miller, A Raich. 1993. Vertical habitat partitioning by large calanoid copepods in the oceanic subarctic Pacific during spring. Prog. Oceanogr. 32: 259-294.
- Mackas DL, A Tsuda. 1999. Mesozooplankton in the eastern and western subarctic Pacific: community structure, seasonal life histories, and interannual variability. Prog. Oceanogr. 43: 335-363.
- Markhaseva YeL, VYu Razzhivin. 1992. Vertical distribution of copepods in the family Aetideidae (Copepoda, Calanoida) in the vicinity of the Kurile-Kamchatka Trench. Oceanology **32:** 611-617.
- Marlowe CJ, CB Miller. 1975. Patterns of vertical distribution and migration of zooplankton at Ocean Station "P". Limnol. Oceanogr. **20:** 824-844.
- Mauchline J. 1991. Some modern concepts in deep-sea pelagic studies: patterns of growth in the different horizons. *In* J Mauchline, T Nemoto, eds. Marine biology, its accomplishment and future prospect. Tokyo: Hokusen-sha, pp. 107-130.
- Mauchline J. 1992. Restriction of body size spectra within species of deep-sea plankton. Mar. Ecol.-Prog. Ser. 90: 1-8.
- Mauchline J. 1994. Spermatophore transfer in *Euchaeta* species in a 2000 m water column. Hydrobiologia **292/293:** 309-316.
- Mauchline J. 1995. Bathymetric adaptations of life history patterns of congeneric species (*Euchaeta*: Calanoida) in a 2000 m water column. ICES J. Mar. Sci. **52**: 511-516.
- Mauchline J. 1998. Advances in marine biology. Vol. 33, The biology of calanoid copepods. San Diego: Academic Press.
- McGowan JA, PW Walker. 1979. Structure in the copepod community of the North Pacific central gyre. Ecol. Monogr. 49: 195-226.
- Miller CB. 1988. Neocalanus flemingeri, a new species of Calanidae (Copepoda: Calanoida) from the subarctic Pacific Ocean, with a comparative redescription of Neocalanus plumchrus (Marukawa, 1921). Prog. Oceanogr. 20: 223-273.
- Miller CB, MJ Clemons. 1988. Revised life history analysis for large grazing copepods in the subarctic Pacific Ocean.

Prog. Oceanogr. 20: 293-313.

- Miller CB, BW Frost, HP Batchelder, MJ Clemons, RE Conway. 1984. Life histories of large, grazing copepods in a subarctic ocean gyre: *Neocalanus plumchrus*, *Neocalanus cristatus*, and *Eucalanus bungii* in the Northeast Pacific. Prog. Oceanogr. **13:** 201-243.
- Moku M, K Kawaguchi, H Watanabe, A Ohno. 2000. Feeding habits of three dominant myctophid fishes, *Diaphus theta*, *Stenobrachius leucopsarus* and *S. nannochir*, in the subarctic and transitional waters of the western North Pacific. Mar. Ecol.-Prog. Ser. **207**: 129-140.
- Morales CE. 1999. Carbon and nitrogen fluxes in the oceans: the contribution by zooplankton migrants to active transport in the North Atlantic during the Joint Global Ocean Flux Study. J. Plankton Res. **21**: 1799-1808.
- Morioka Y. 1975. A preliminary report on the distribution and life history of a copepod, *Pareuchaeta elongata*, in the vicinity of Sado Island, Japan Sea. Bull. Jpn. Sea Reg. Fish. Res. Lab. **26:** 41-56.
- Motoda S. 1957. North Pacific standard plankton net. Inform. Bull. Planktol. Jpn. 4: 13-15.
- Ohman MD, BW Frost, EB Cohen. 1983. Reverse diel vertical migration: an escape from invertebrate predators. Science **220**: 1404-1406.
- Ozaki K. 1998. Ecological studies on mesopelagic copepod *Paraeuchaeta elongata* off Cape Esan, southwestern Hokkaido. PhD thesis, Hokkaido University.
- Padmavati G, T Ikeda, A Yamaguchi. 2004. Life cycle, population structure and vertical distribution of *Metridia* spp. (Copepoda: Calanoida) in the Oyashio region (NW Pacific Ocean). Mar. Ecol.-Prog. Ser. 270: 181-198.
- Parsons TR, M Takahashi, B Hargrave. 1984. Biological oceanographic processes. Oxford, UK: Pergamon Press.
- Pennak RW. 1943. An effective method of diagramming diurnal movements of zooplankton organisms. Ecology 24: 405-407.
- Richter C. 1994. Regional and seasonal variability in the vertical distribution of mesozooplankton in the Greenland Sea. Ber. Polarforsch. **154:** 1-87.
- Richter C. 1995. Seasonal changes in the vertical distribution of mesozooplankton in the Greenland Sea Gyre (75°N): distribution strategies of calanoid copepods. ICES J. Mar. Sci. **52**: 533-539.
- Sekiguchi H. 1975. Distributional expansion of the pelagic copepod in relation to its large-scale ontogenetic vertical migration. Bull. Faculty Fish. Mie Univ. 2: 19-28.
- Taka S, M Kitakata, T Wada. 1982. The relations between the Saury, *Cololabis saira* (Brevoort) and the food organisms, especially *Calanus plumchrus*, in the southeast waters of the Kuril Islands during the summer. Bull. Hokkaido Reg. Fish. Res. Lab. **47:** 41-55. (in Japanese with English abstract)
- Terazaki M, C Tomatsu. 1997. A vertical multiple opening and closing plankton sampler. J. Adv. Mar. Sci. Tech. Soc. 3: 127-132.
- Tsuda A, H Saito, H Kasai. 1999. Life histories of Neocalanus

flemingeri and *Neocalanus plumchrus* (Calanoida: Copepoda) in the western subarctic Pacific. Mar. Biol. **135**: 533-544.

- Tsuda A, H Sugisaki. 1994. In situ grazing rate of the copepod population in the western subarctic North Pacific during spring. Mar. Biol. **120:** 203-210.
- Vinogradov ME. 1962. Feeding of the deep-sea zooplankton. Rapp. Proc.-Verb. Cons. Intern. Explor. Mer **153**: 114-120.
- Vinogradov ME. 1970. Vertical distribution of the oceanic zooplankton. Jerusalem: Israel Program for Scientific Translations.
- Vinogradov MYe, YeG Arashkevich. 1969. Vertical distribution of interzonal copepod filter feeders and their role in communities at different depths in the north-western Pacific. Oceanology **9:** 399-409.
- Weikert H. 1980. The oxygen minimum layer in the Red Sea: ecological implications of the zooplankton occurrence in the area of the Atlantis II Deep. Meeresforschung 28: 1-9.
- Weikert H, R Koppelmann. 1993. Vertical structural patterns of deep-living zooplankton in the NE Atlantic, the Levantine Sea and Red Sea: a comparison. Oceanol. Acta 16: 163-177.
- Weikert H, R Koppelmann, S Wiegratz. 2001. Evidence of episodic changes in deep-sea mesozooplankton abundance and composition in the Levantine Sea (Eastern Mediterranean). J. Marine Syst. **30**: 221-239.
- Yamaguchi A, T Ikeda. 2000a. Vertical distribution, life cycle, and body allometry of two oceanic calanoid copepods (*Pleuromamma scutullata* and *Heterorhabdus tanneri*) in the Oyashio region, western North Pacific Ocean. J. Plankton Res. **22**: 29-46.
- Yamaguchi A, T Ikeda. 2000b. Vertical distribution, life cycle and developmental characteristics of mesopelagic calanoid copepod *Gaidius variabilis* (Aetideidae) in the Oyashio region, western North Pacific Ocean. Mar. Biol. 137: 99-109.
- Yamaguchi A, T Ikeda. 2001. Abundance and population structure of three mesopelagic *Paraeuchaeta* species (Copepoda: Calanoida) in the Oyashio region, western subarctic Pacific Ocean with notes on their carcasses and epizoic ciliates. Plankton Biol. Ecol. **48**: 104-113.
- Yamaguchi A, T Ikeda. 2002a. Vertical distribution patterns of the three mesopelagic *Paraeuchaeta* species (Copepoda: Calanoida) in the Oyashio region, western subarctic Pacific Ocean. Bull. Fish. Sci. Hokkaido Univ. **53:** 1-10.
- Yamaguchi A, T Ikeda. 2002b. Reproductive and developmental characteristics of three mesopelagic *Paraeuchaeta* species (Copepoda: Calanoida) in the Oyashio region, western subarctic Pacific Ocean. Bull. Fish. Sci. Hokkaido Univ. **53**: 11-21.
- Yamaguchi A, Y Watanabe, H Ishida, T Harimoto, K Furusawa, S Suzuki, J Ishizaka, T Ikeda, MM Takahashi. 2002. Community and trophic structures of pelagic copepods down to the greater depths in the western subarctic Pacific (WEST-COSMIC). Deep-Sea Res. PT. I 49: 1007-1025.